

Transfer your digital files from different flash memory cards quickly and easily!

USB 2.0 High Speed Card Reader series provide you the easiest, fastest way to access your storage cards. By integrating the latest USB 2.0 technology, we will bring you the extremely fast speed up to 480Mbps/Sec. You can easily write/read files and images to the storage cards.

The Card reader supports all major memory card types including:

CF I, CF II, Microdrive, SM, SD, miniSD(adapter), MMC, RS MMC), MS, MS MagicGate, MS PRO, MS Pro MagicGate, MS Duo, MS Duo MagicGate, MS Pro Duo, MS Pro Duo MagicGate, MS Pro Ultra II, MS ROM, MS Select, T-Flash without the need for memory card adapters.

Features:

- Hi-Speed USB 2.0 backwards compatible with all USB 1.1 ports
- All five memory slots are active, which allows you to copy data between the different memory cards at the same time
- Separate reader and docking station for quick desktop/laptop connectivity
- USB Mass Storage Class Devices
- Max Speed will be up to 480Mbit/sec
- Plug & play and Hot Swapping
- Windows 98/98SE/2000/XP and Mac OS 9.x/Mac OS X

Specifications:

Interface	USB 2.0
OS	Win98SE / ME / 2000 / XP & Mac OS 8.6+
Data Transfer	USB 2.0 High Speed
Power Input	By USB port

Minimum System Requirements:

Windows

Pentium class PC with USB support
Windows 98SE, 2000, ME, XP
CD-ROM drive
USB 2.0 port required from Hi-Speed transfer.

Macintosh

Macintosh computer with USB support
Mac OS 9.1.x and 9.2.x, OS X v10.1.2+
CD-ROM drive
USB 2.0 port required from Hi-Speed transfer

Installation for Windows 98/SE/2000

1. Insert the driver CD into the CD-ROM drive.
2. Click the CD-ROM drive icon.
3. Follow the step of "Install Wizard" to install the "USB Card Reader Driver".
4. Click "Yes" to reboot the system.
5. Plug your card reader into USB port and Windows 98SE will detect it automatically.
 - a. The pop-up window "Find new Hardware" will come out.
 - b. Wait for Windows 98SE to configure the card reader. When the installation (of the card reader driver) is successful, this pop-up window will disappear automatically.
 - c. Open "my computer", you'll see removable drives installed in your computer, then the installation is completed.
 - d. The installation is completed.

Installation for Windows ME/XP.

This card reader is a driver-free device for Windows ME. You don't have to install any driver and can plug into USB port directly.

Windows ME will detect and install all the associated files automatically.

Uninstall Driver:


1. Please run the setup process again to uninstall the driver.
2. Follow the on-screen instruction to complete the process.
3. System would ask you to restart the computer, please choose "Yes, I want to restart my computer now" to restart your PC, the uninstall will be done.

Remove Device:

For Windows 98/98SE Users

- Before you remove your flash cards or reader, please wait for "Access LED" on reader stops blinking to prevent data loss.

For Windows ME/2000/XP Users

- Please double-click the icon  on the system tray. A dialog box will appear.

Double-click the Generic USB Storage Device to remove the device or cards for preventing from data loss.

快速、方便的轉換各類記憶卡裝置!

USB 2.0 介面高速讀卡機系列：提供您一個最方便、最快速的資料讀寫裝置，透過此一裝置，您可快速的轉換各類不同的媒體裝置，認您不管在使用 PDA、MP3 音樂播放器、數位相機等裝置，更加的得心應手。

本產品可支援市面上 95%以上之記憶卡種類，包含：

CF I, CF II, Microdrive, SM, SD, miniSD(adapter), MMC, RS MMC), MS, MS MagicGate, MS PRO, MS Pro MagicGate, MS Duo, MS Duo MagicGate, MS Pro Duo, MS Pro Duo MagicGate, MS Pro Ultra II, MS ROM, MS Select, T-Flash

所有記憶卡皆可直接使用，完全不需要記憶轉接卡。

功能特性:

- 符合 Hi-Speed USB 2.0 規格，並向下相容 USB 1.1 版本。
- 單機五插槽設計，可允許您直接做不同記憶卡的複製動作
- **USB 大量存取裝置**，免安裝驅動程式(XP/ME)
- 支援隨插即用與熱抽拔
- 支援 Windows 98/98SE/2000/XP 、 Mac OS 8.6+

技術規格

Interface	USB 2.0
OS	Win98SE / ME / 2000 / XP & Mac OS 8.6+
Data Transfer	USB 2.0 High Speed
Power Input	By USB port

系統需求:

Windows

Pentium 等級以上，附有 USB 介面電腦
Windows 98SE, 2000, ME, XP 作業系統
CD-ROM drive 光碟機

Macintosh

Macintosh 附有 USB 介面電腦
Mac OS 9.1.x and 9.2.x, OS X v10.1.2+
CD-ROM drive 光碟機

Windows 98/SE/2000 軟體安裝

1. 將驅動光碟片放入光碟機。
2. 依照安裝程式安裝 "USB Card Reader Driver".
3. 安裝完成後將出現重新開機選項，回答否，並重新插拔讀卡機。
4. 插入讀卡機後，系統即可正常使用。

Windows ME/XP. 軟體安裝


系統已支援，不需額外安裝驅動程式。

軟體移除 (win 98/2000):


1. 請先執行先前安裝步驟。
2. 驅動程式會判定您是否已有安裝驅動程式，若已安裝，將會自動移除您的驅動程式。
3. 依照程式說明，系統重新開機後即完成移除動作。

裝置移除:

Windows 98/98SE

滑鼠點選工作列上  圖示，點選停止項目即可移除

Windows ME/2000/XP

滑鼠點選工作列上  圖示，點選停止項目即可移除

Mac OS

將外接盒圖示直接拖曳至桌面上之垃圾桶即可移除該裝置。